

Combining Text Mining and Microarray Analysis

Christoph M. Friedrich and Michaela Gündel Fraunhofer Institute Algorithms and Scientific Computing (SCAI) Department of Bioinformatics

Contact: friedrich@scai.fraunhofer.de

The financial support of the European Commission is gratefully acknowledged. Material in this presentation reflects only the author's views and the Commission is not liable for any use that may be made of the information contained herein.



A N & U Y I S T Integrated biomedical informatics for the management of cerebral aneurysms



3 2

Outline

- Introduction
- Microarray Workflow
- Text mining Named Entity Recognition for Genes
- Live Demo Combining Text mining and Microarray analysis



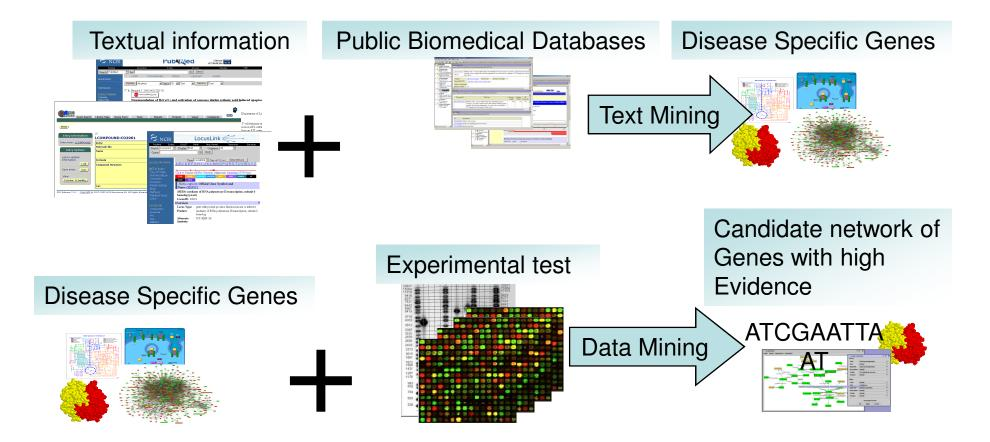




3

3

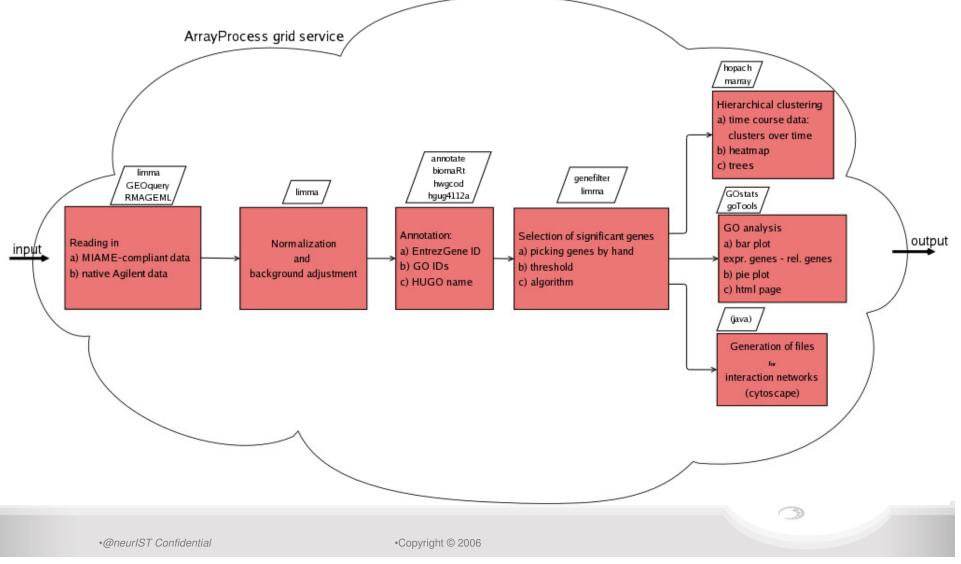
@neuLink: Linking Genetics to Disease



Friedrich, C. M.; Dach, H.; Gattermayer, T.; Engelbrecht, G.; Benkner, S. & Hofmann-Apitius, M. @neuLink: A Service-oriented Application for Biomedical Knowledge Discovery *Proceedings of the HealthGrid 2008, IOS Press,* **2008**, 165-172

Copyright © 2006



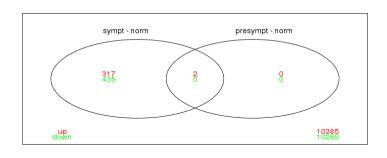




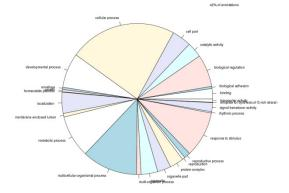


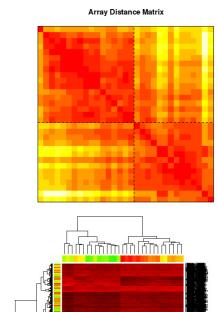
Microarray Workflow results master thesis Michaela Gündel (B-IT)

Venn Diagram (differentially expressed genes)




Gene Ontology analysis





Clustering results



arrays

3

Gündel, M. ArrayProcess: Work Flow for Microarrays; Masters thesis, Life Science Informatics at Bonn-Aachen International Center for Information Technology (B-IT); Germany, 2007

•@neurIST Confidential

•Copyright © 2009







ProMiner: Dictionary based Named Entity Recognition

A Nomenclature Human for Gene names exists (HUGO) but nobody uses it.

J. Tamames and A. Valencia "The success (or not) of HUGO nomenclature", Genome Biol. 2006; 7(5): 402.

_____> w

We need Named Entity Recognition but:

Gene and protein name constraints:

Multiple synonyms

Multi word terms

➤ Spelling variants

➢ Nested names

➤ Common names - AND,

CAD

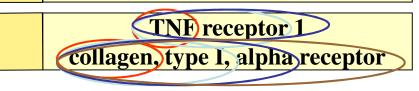
Neuronectin, GMEM, tenascin, HXB, cytotactin, hexabrachion

> Interleukin 1 alpha Tumor necrosis factor beta

- Collagen, type I, alpha 1
- Collagen alpha 1(I) chain
 - Alpha 1 collagen

COL1A1

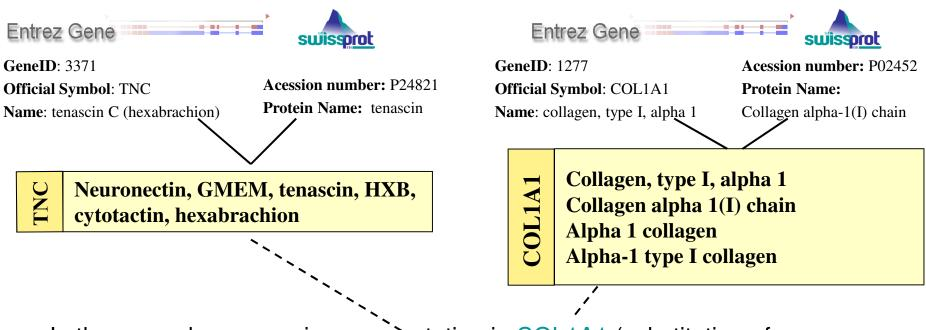
Alpha-1 type I collagen





3

ProMiner: Entity Recognition and Normalization



In the second case, a missense mutation in COL1A1 (substitution of arginine by cysteine) results in a type I EDS phenotype with clinically normal-appearing dentition. Tooth samples are investigated by using light microscopy (LM), transmission electron microscopy (TEM) and immunostaining for types I and III collagen, and tenascin.



ProMiner: Performance in International Benchmarking

Participation of SCAI in "Critical Assessments of Text Mining in Biology" (BioCreAtIvE) 2004 and 2006

	Mouse		Fly		Yeast		HUMAN	
	BioCreAtIvE I		BioCreAtIvE I		BioCreAtIvE I		BioCreAtIvE II	
	best automatic	ProMiner	best automatic	ProMiner	best automatic	ProMiner	best automatic	ProMiner
	system	system	system	system	system	system	system	system
F-								
measure	0,79	0,79	0,82	0,82	0,92	0,9	0,81	0,8

•Lynette Hirschman; Alexander Yeh; Christian Blaschke & Alfonso Valencia "**Overview of BioCreAtlvE: critical** assessment of information extraction for biology." *BMC Bioinformatics*, 2005, 6 Suppl 1, S1

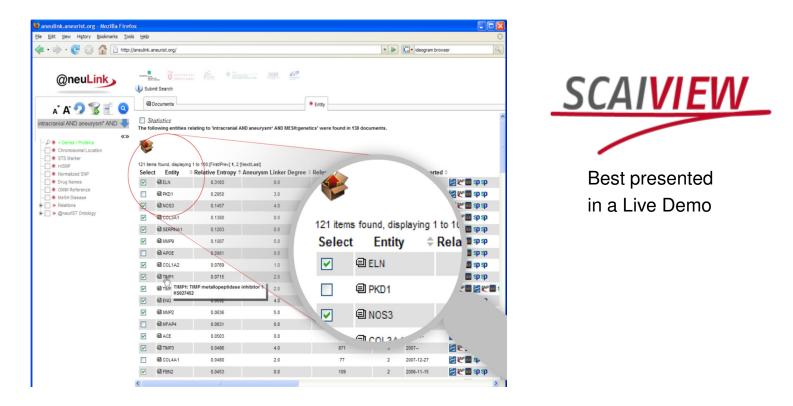
•Alexander A. Morgan & Lynette Hirschmann, "Overview of BioCreative II Gene Normalization" Proceedings of the Second BioCreative Challenge Evaluation Workshop, 2007, 17-27

•Special Issue on BioCreative II, Genome Biology 2008, 9(Suppl 2):S2





Combining Textmining and Microarray analysis SCAIView – Knowledge Environment



M. Hofmann-Apitius; J. Fluck; L. I. Furlong; O. Fornes; C. Kolarik; S. Hanser; M. Boeker; S. Schulz; F. Sanz; R.Klinger; H.-T. Mevissen; T. Gattermayer; B. Oliva & C. M. Friedrich, **"Knowledge Environments Representing Molecular Entities for the** *Virtual Physiological Human*", *Philosophical Transactions of the Royal Society A*, **2008**, 366(1878), 3091-3110.

3







Acknowledgements

- Martin Hofmann-Apitius
- Juliane Fluck
- Theo Mevissen, Tobias Gattermayer, Bernd Müller, Patricia Laine, Christian Ebeling, Roman Klinger, Ye Cao
- □ Partners at Kings College London: Saliha Yilmaz and John McGregor
- Partners at IMIM (Barcelona) especially Laura I. Furlong, Oriol Fornes, Anna Bauer-Mehren and Baldo Oliva
- □ Partners of the @neurIST consortium

This work has been partially funded in the framework of the European integrated project @neurIST, which is co-financed by the European Commission through the contract no. IST-027703 (see http://www.aneurist.org)



3